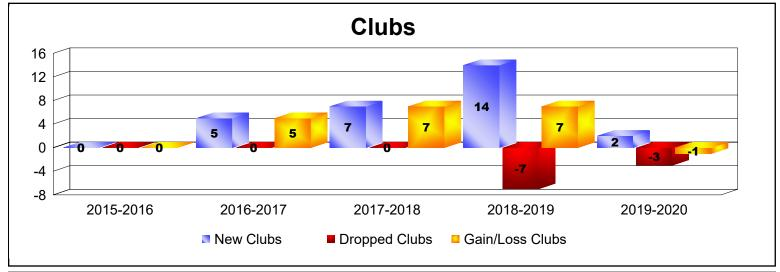
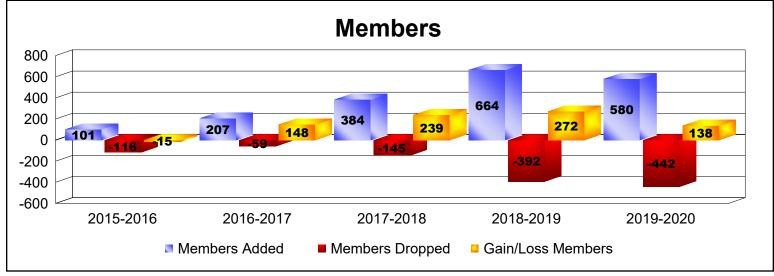
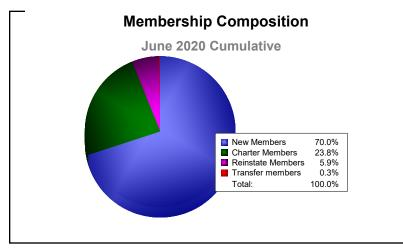
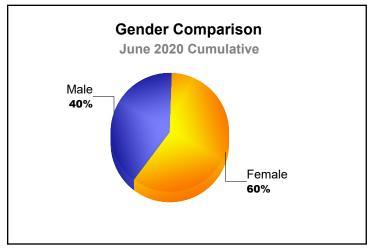
District 416 As of June 2020 Cumulative

Year	New Clubs	Dropped Clubs	Gain/ Loss Clubs	New Members	Charter Members	Reinstate Members	Transfer Members	Total Member Added	Total Members Dropped	Gain/ Loss Members
2015-2016	0	0	0	69	15	16	1	101	-116	-15
2016-2017	5	0	5	72	134	0	1	207	-59	148
2017-2018	7	0	7	160	224	0	0	384	-145	239
2018-2019	14	-7	7	214	435	11	4	664	-392	272
2019-2020	2	-3	-1	406	138	34	2	580	-442	138
Average	6	-2	4	184	189	12	2	387	-231	156





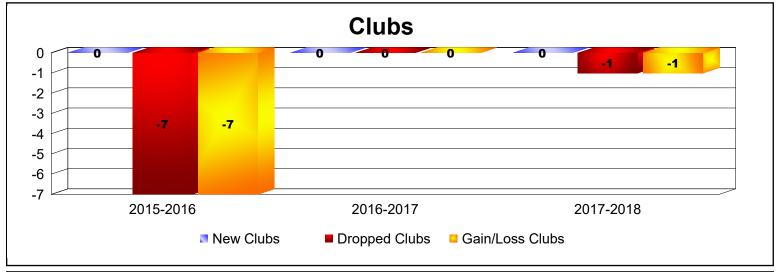


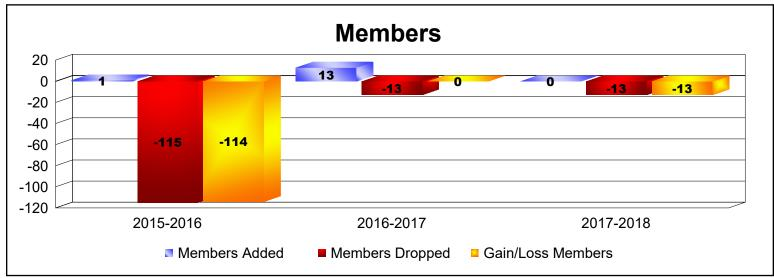


MBR0065 Page 1 of 2 7/7/2020 3:43:18AM

District 416 As of June 2020 Cumulative

Year	New Clubs	Dropped Clubs	Gain/ Loss Clubs	New Members	Charter Members	Reinstate Members	Transfer Members	Total Member Added	Total Members Dropped	Gain/ Loss Members
2015-2016	0	-7	-7	1	0	0	0	1	-115	-114
2016-2017	0	0	0	0	5	8	0	13	-13	0
2017-2018	0	-1	-1	0	0	0	0	0	-13	-13
Average	0	-3	-3	0	2	3	0	5	-47	-42







## Gender Comparison June 2020 Cumulative

MBR0065 Page 2 of 2 7/7/2020 3:43:18AM